



920 Router

The 920 Router uses an Ethernet connection (10/100 Mb/s) as a network backbone to seamlessly combine DIGIDIM/DALI, SDIM and DMX networks.

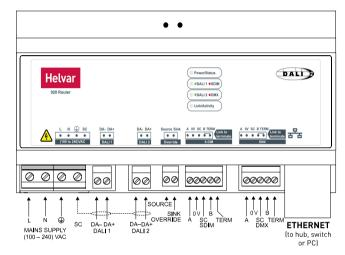
Basic functionality is available out of the box without any programming. Helvar's Designer software allows for advanced configuration and functional programming of the router.

The system provides energy-saving features via presence detection and daylight harvesting. Further automation can be achieved through scheduled events.

A PC can be connected to the system for diagnostics and logging purposes if required, but there is no need for PC control in daily operation, as all data is stored within the system itself. The elimination of a central controller ensures that no single point of failure can cause a total system shutdown.

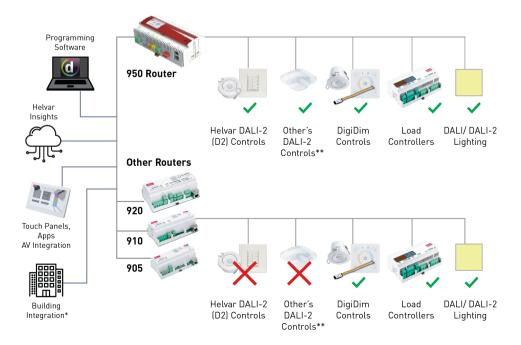
Key Features

- Support for 128 DALI devices (64 DALI devices on each subnet).
- Certified DALI-2 Single Master DALI-2 Lighting (Control Gear), not DALI-2 controls (Control Devices)
- Built-in real-time clock.
- Can be networked together to form large scalable systems.
- Provides local as well as central control if required.
- Compatible with other Helvar routers (905/910/950).
- Integration with other building systems.
- Universal supply input.



Inputs and Outputs

Examples Solution Diagram

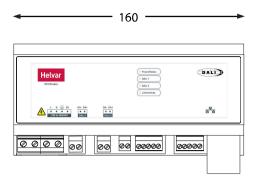


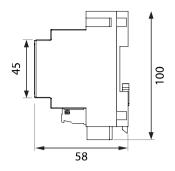
^{*} Gateways required ** Product dependent, ask local Helvar representative



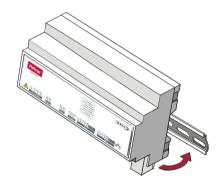


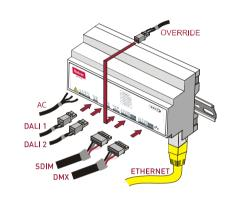
Dimensions (mm)





Installation





Technical Data

| Connections | |
|-----------------|--|
| Mains cable: | Solid core up to 4 mm ² Stranded up to 2.5 mm ² |
| DALI cable: | 0.5 mm ² – 2.5 mm ² Max. length: 300 m @ 1.5 mm ² |
| Override (OVR): | Source: 3 V, 50 mA Sink: max. 28 V, 50 mA |
| SDIM/DMX: | Low-loss RS485 Type (multistranded, twisted and shielded), 3 or 4 cores + screen 0.22 mm ² – 1.5 mm ² Max. length: 1 km |
| Ethernet: | 1 × RJ45 10/100 Mb/s, Cat 5E up to 100 m (Auto MDI/MDI-X crossover) |

| Electrical data | |
|---------------------------|----------------------------------|
| Mains supply: | 100 VAC – 240 VAC (nominal) |
| | 85 VAC – 264 VAC (absolute) |
| | 45 Hz – 65 Hz |
| Power consumption: | 23 VA (DALI subnet fully loaded) |
| Power circuit protection: | External protection max. 10 A. |
| | Earth mandatory. |

| DALI output supply | |
|--------------------|--|
| DALI-OUT current: | 2 × 240 mA (guaranteed) 2 x 250mA (maximum) |

| Mechanical data | | |
|-----------------|--|--|
| Dimensions: | 9U – 160 mm × 100 mm × 58 mm | |
| Weight: | 260 g | |
| Mounting: | DIN Rail. Keep mains and DALI wiring separate from Ethernet cable. | |
| IP code: | IP30 (IP00 at connectors) | |

| Operating and storage conditions | | |
|----------------------------------|--------------------------|--|
| Ambient temperature: | 0 °C to +40 °C | |
| Relative humidity: | Max. 90 %, noncondensing | |
| Storage temperature: | -10 °C to +70 °C | |

| Conformity and standards | |
|--------------------------|--|
| Conformity: | C € CA |
| DALI data transfer: | DALI-2 Application Controller (Single Master) parts 101, 103 |
| EMC emission: | EN 55032 Class A |
| EMC immunity: | EN 55024 |
| Safety: | EN 61347-2-11 |
| Environment: | Complies with WEEE and RoHS directives. |